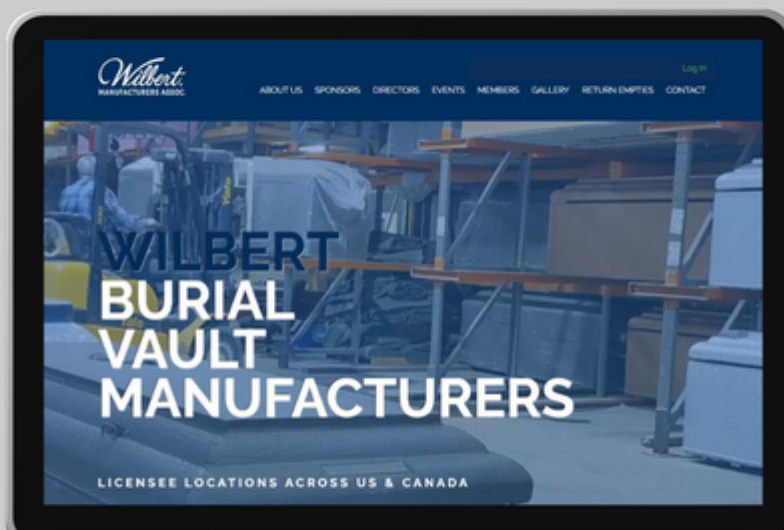


New WMA Website (& App)

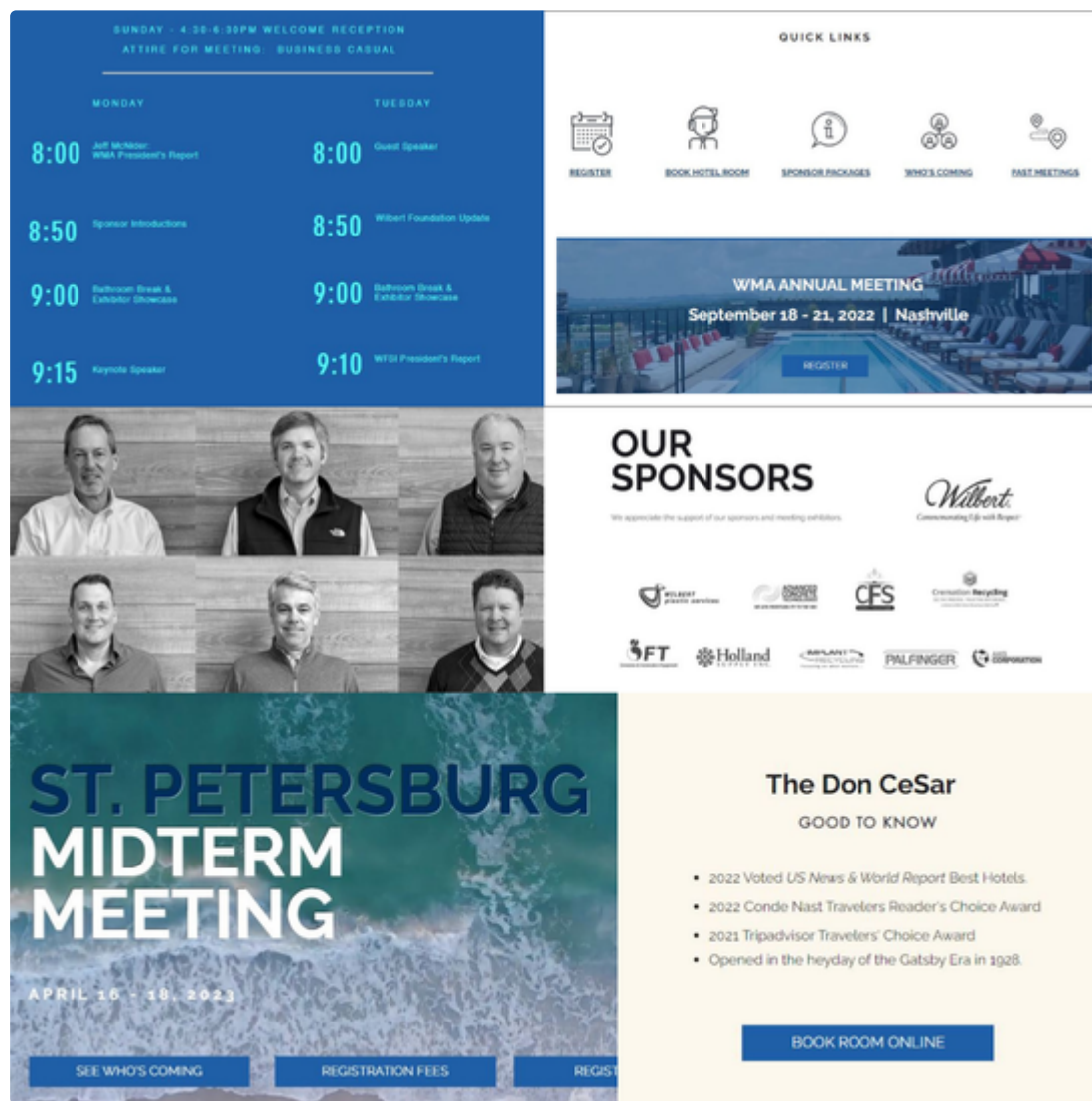
New design, updated content, membership directory, and app!

WE'RE LIVE!



www.wilbertwma.com





It's Here! It's Here!

We are thrilled to announce that WMA has just launched a new [website](#). Bear with us as we work through a few minor kinks and get to know the system but check out some of the great new features:

- A searchable [membership directory](#) (log in required) with the ability to edit your directory profile
- A [WMA Bulletin Board](#) (log in required) to create an online community
- [Annual Meeting](#) details and online event registration
- [Midterm Meeting](#) details and online event registration
- Quick access to [event photos](#)
- WMA [sponsors and sponsorship opportunities](#)
- A dedicated app to stay connected on the go (available for [iPhone](#) and [Android](#) users)

[See the New Website](#)

Traditions. Legacies. Friends. Family.

First Things First. Connect with our network!

With a super-easy account setup process (follow three steps below), quickly create your own profile and connect with your fellow licensees:

- Join conversations.
- Comment and Like.
- Share posts.
- Follow favorite categories.

🔔 PRO TIP: Communicate directly with individuals in the directory or make posts to a segment or the entire group.

CREATE AN ACCOUNT

Create an Account and Profile

Create your own account to access your *personal profile*, the *member directory*, and *member bulletin board* - all while getting to know other members. You access the login area from the home page of the [website](#), top right corner. Note: For initial account signups, we have temporarily removed the approval step to expedite the process.

🔔 PRO TIP: You can connect with your Facebook account, Google account, or enter a new email/password (remember credentials though as you will need the same ones for the app).

3 EASY STEPS TO JOIN THE WMA COMMUNITY



Customize Your Profile

Make sure you complete the steps below so fellow members can find you.

DISPLAY NAME

Add your company name to Display Name.

STEPS: *Profile* ==> *Edit Profile* ==> *Display Name*

PUBLIC SETTINGS

Check your public settings so your profile appears.

STEPS: *My Account* ==> *Profile Visibility*

FOLLOW GROUPS/CATEGORIES

STEPS: From the home page menu, select *Members* ==> *Bulletin Board*. Select *Follow* on the category you would like to follow.

FOLLOW MEMBERS

STEPS: From the home page menu, select *Members* ==> *Directory*. Click on an individual member and select *Follow*. (Make sure to follow admin at a minimum.)

NOTIFICATION PREFERENCES

STEPS: *Profile* ==> *Settings*. Turn on/off preferred email notifications.

THE DIRECTORY & BULLETIN BOARD

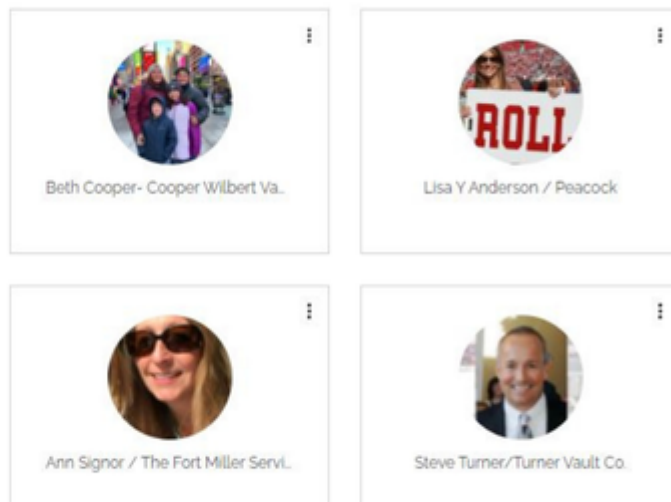
Put Faces with Names

How many times have you been to a WMA meeting and wanted to look up who the guy with the red shirt and khaki pants is....the guy you've met 5 times and still can't remember his name...the guy who was just telling you about a new precast product he's developing? Now you can look him up in the directory AND even direct message him from the directory.

Currently, we have over 60 members in the directory. Go find your friends! 😊

🔍 PRO TIP: WFSI exec team has joined the directory so you can match their names/faces too.

THE DIRECTORY

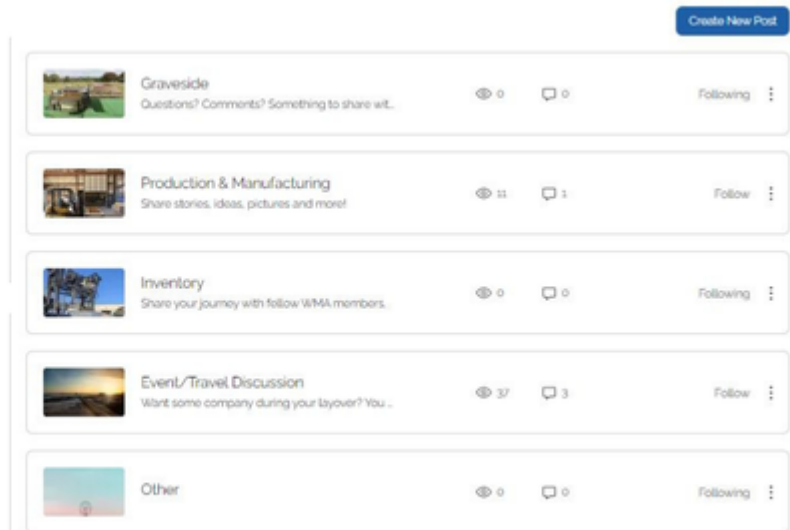


Make Posts, Ask the Licensee Network

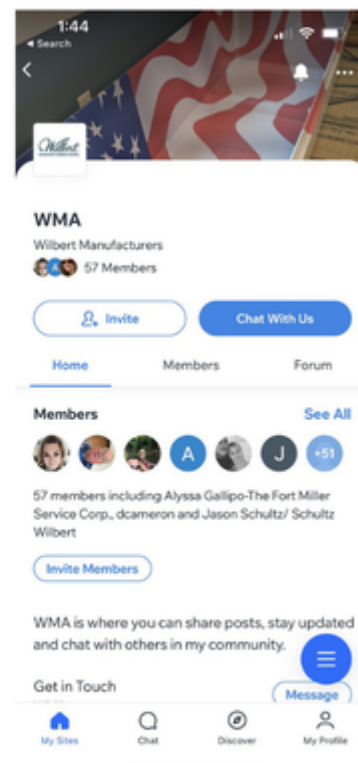
Our online Bulletin Board allows WMA members to virtually come together to share knowledge and enthusiasm! Looking for an urn? Having issues with a supplier or a supplier's product? Exchange ideas and compare experiences.

🔍 PRO TIP: Follow *Categories* and/or *Members* to get notified of new posts.

THE BULLETIN BOARD



THE APP



WMA on the go! We have an app for that.

Our dedicated app (Spaces by Wix) makes it easy for members to easily engage and stay updated on the go.

STEP ONE:

Download the app from the App Store using these links:

- [iPhone](#)
- [Android](#)

Pro Tip: Access the website directly from your phone and look for the "Go to App" button

STEP TWO:

Access the App on your phone and select the 3 dots in top right-hand corner

STEP THREE:

Choose *Add to device home screen*.

STEP FOUR:

Log in with an existing account or create a new one.

Invite Others to Join the Community

Invite others in your plant or office to join so they can stay in the know with WMA too!

1. Access the app on your phone and tap *Invite*.
2. Under *Invite Members*, choose from the following:
 - Send an SMS: Tap Send an SMS to send the link and invitation code to people by SMS (text message).
 - Copy Link: Tap Copy Link to copy the link and send it to people you'd like to invite.
 - Gmail: Tap Gmail under Invite via social & more to share via Gmail.
 - More: Tap the More Actions icon to share the link and invitation through a relevant social media app.

Download the WMA App for iPhone

Download the WMA App for Android

Need Help? Have Feedback?

Be sure to [check out the new website](#). We hope you like the changes, and if you have any feedback or questions, [please let us know](#).



Quick Links

Create an Account

Required to access personal profile, the member directory, and member bulletin board

Update Profile Pic

Requires Log in

Print this Article

Makes for great reference!

Make sure the WMA emails are getting delivered to you!


In order to help ensure proper delivery of emails to your inbox, you need to add the sender to your whitelist, also called the approved or safe sender list. Each email service provider has slightly different steps. For most email systems, **select the email message, right click, select Junk and then select Never Block or Add to Safe Senders.**



Wilbert Manufacturers Association (WMA)

 Facebook

 PO Box 8013, Greenville, SC 29...

 info@wilbertwma.com

 wilbertwma.com

